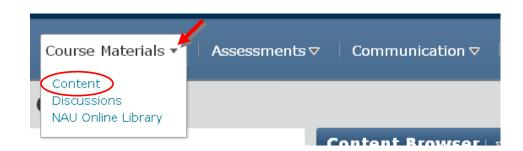


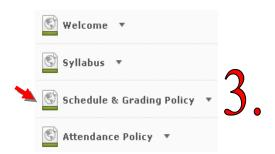
## How to: Access the Class Schedule!

First, click on the arrow next to Course Materials. From the menu, select Content.

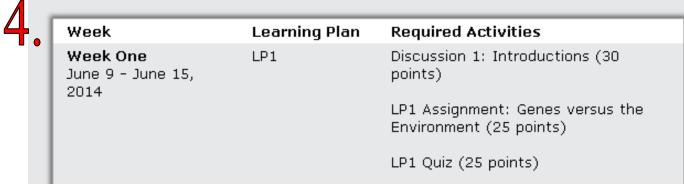




The Table of Contents will appear on the left hand side of the screen. From the list provided, **click** on the Schedule & Grading Policy. The center of the screen will then populate with the Content available through that Item. Below are the topics available under Course Information.



## Schedule and Grading Policy (11 Weeks)



Once the Class Schedule populates on the screen, you can return to the Table of Contents by using the breadcrumbs listed at the top, or the arrow on the side. You can also click on the Course Title at the top of the page to return to the Course Home Page.